April 10, 2024 - Q3 FY24

Visit Arroyo Grande

# Quarter 3 Stat Report

# **Summary of Performance**

The Q3 paid media tactics for Visit Arroyo Grande included Social Ads, Social Boosted Posts, Programmatic Video Pre-Roll, CTV, and Google Performance Max. A rotation of the ads "No Weekend Needed" and "Time Well Spent" were continued throughout the quarter. There were a few shifts in tactics during Q3 with PreRoll running only in January and Meta Ads and Boosts starting in February. Meta is a great 'always on' tactic for Arroyo Grande and the combination of boosted posts and social ads work well together. PreRoll was not meeting performance goals and shifts were implemented to improve the campaign results, we typically like to see the CTR around 0.20%, but it was falling shy of that. This quarter there was a significant increase in impressions for Google Performance Max hitting nearly 8 million. Overall the impressions look good throughout all platforms and we will continue to optimize towards peak performance.

As we have seen an increase in impressions and clicks, we will be focusing on the quality of clicks and implementing tactics that enable us to provide brand safety measures. Programmatic Video, CTV placements, Meta, YouTube, and Google Search allow us to have better overall control so we are recommending a slight shift to those platforms.

On the owned side, e-newsletter results were strong. The open rate surpassed the industry standard of 33.25%. Although there was a decrease in published posts on Facebook and TikTok, engagement was up which shows we published quality content that our followers are interested in. The number of story views was down on Localhood due to the fact that we published fewer stories, but interaction and completion rates increased. Website analytics for Q3 show 67K new users compared to 19K in Q2, a 255% increase. Due to GA4 and the launch of the new website, we do not have year-over-year numbers. We were only able to compare results to last quarter.

#### Paid Media

#### Digital Media Results:

Channel	Creative	Impressions	Clicks	CTR	Comp. Rate	CPM
Programmatic Video	Time Well Spent No Weekend Needed	58,991 *	90	.15%	N/A	\$16.18
Google Performance Max	Time Well Spent No Weekend Needed	7,884,062	77,154	0.98%	N/A	N/A



CTV	Time Well Spent No Weekend Needed	345,275	N/A	N/A	98.75%	\$40.00
Social Ads - Facebook & Instagram	No Weekend Needed	324,719 **	2,645	.81%	1.57%	N/A
Social Boosts	Variety	53,159 **	650	1.22%	N/A	N/A

<sup>\*</sup>PreRoll ran in January \*\*Meta Ads & Boosts started in February

# Total Campaign Summary:

Total Impressions: 8,666,206

• Total Clicks: 80,539

Avg. CTR: .93%

## **Owned Media**

# Email Marketing Campaign Results:

Verdin created and sent three monthly e-newsletters in Q3. They featured places to stay, local things to do and event happenings. Below are the results:

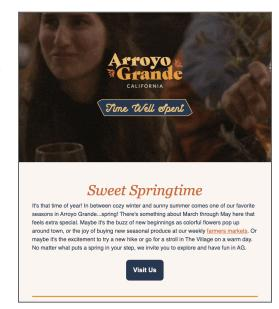
#### January 12:

Open rate: 50.5%Click rate: 4.8%Total clicks: 103

## February 8:

## March 14:

Open rate: 46.2%
 Click rate: 2.2%
 Total clicks: 46
 Open rate: 52.0%
 Click rate: 4.1%
 Total clicks: 113





# Social Media Results:

Page ♣	Followers	Net Follower Growth	Fans 🗣	Net Page Likes <b>\$</b>	Published Posts	Impressions 🕏	Organic Impressions \$	Paid Impressions <b>♦</b>	Engagements 4
Reporting Period	7,143	64	6,384	35	42	682,976	29,333	652,614	12,317
Jan 1, 2024 – Mar 31, 2024	⊅ 0.9%	<b>≥</b> 39%	⊅ 0.4%	⊅ 25%	≥ 27.6%	⊅ 581.2%	<b>≥</b> 18%	⊅ 917.4%	<b>≯</b> 174.9%
Compare to	7,079	105	6,360	28	58	100,265	35,791	64,143	4,481
Oct 2, 2023 – Dec 31, 2023									
() Visit Arroyo Grande	7,143	64	6,384	35	42	682,976	29,333	652,614	12,317

Reporting Period         4,701         124         160         110,757         110,757         0         2,910         2,9           Jan 1, 2024 - Mar 31, 2024         ≥ 2.7%         ≥ 6%         ≥ 1.9%         ≥ 22.9%         ≥ 22.9%         ≥ 0%         ≥ 21.8%         ≥ 21.8%           Compare to Oct 2, 2023 - Dec 31, 2023         4,577         117         157         90,134         90,134         0         3,719         3,7									
Jan 1, 2024 - Mar 31, 2024       № 2.7%       № 6%       № 1.9%       № 22.9%       № 22.9%       → 0%       № 21.8%       № 21.8         Compare to Oct 2, 2023 - Dec 31, 2023       4,577       117       157       90,134       90,134       0       3,719       3,7	Profile ♣	Followers 💠	Follower			Impressions		Engagements 🕏	Organic Engagements
Compare to         4,577         117         157         90,134         90,134         0         3,719         3,7           Oct 2, 2023 - Dec 31, 2023	Reporting Period	4,701	124	160	110,757	110,757	0	2,910	2,910
Oct 2, 2023 – Dec 31, 2023	Jan 1, 2024 – Mar 31, 2024	<b>₹</b> 2.7%	<b>⊅</b> 6%	⊅ 1.9%	<b>≯</b> 22.9%	<b>≯</b> 22.9%	→ 0%	≥ 21.8%	≥ 21.8%
<b>o</b> visitarroyogrande 4,701 124 160 110,757 110,757 0 2,910 2,9	•	4,577	117	157	90,134	90,134	0	3,719	3,719
	visitarroyogrande	4,701	124	160	110,757	110,757	0	2,910	2,910

Profile 🕏	Published Posts \$	Net Follower Growth \$	Followers 🕏	Video Views	Engagements 4
Reporting Period	9	158	329	10,002	124
Jan 1, 2024 – Mar 31, 2024	≥ 10%	⊅ 102.6%	⊅ 91.3%	<b>≯</b> 44.5%	<b>≯</b> 79.7%
Compare to	10	78	172	6,922	69
Oct 2, 2023 – Dec 31, 2023					
	9	158	329	10,002	124

Profile <del>♦</del>	Followers 🕏	Net Follower Growth	Published Posts 🕏	Impressions 🕏	Engagements
Reporting Period	1,208	9	32	872	26
Jan 1, 2024 – Mar 31, 2024	⊅ 0.8%	→ 0%	⊿ 15.8%	<b>≯</b> 3.2%	≥ 3.7%
Compare to	1,199	9	38	845	27
Oct 2, 2023 – Dec 31, 2023					
	1,208	9	32	872	26



## Top Social Posts:



 Total Engagements
 868

 Reactions
 93

 Comments
 10

 Shares
 8

 Post Link Clicks
 300

 Other Post Clicks
 457

 D
 10



NEW IN TOWN! Hubbalicious Sweet Shoppe opened in the Village just before the holidays and has...



Total Engagements	786
Reactions	128
Comments	15
Shares	10
Post Link Clicks	27
Other Post Clicks	606
	<b>£</b>



Tucked away in the hillsides of Arroyo Grande is a peaceful hiking



Total Engagements	477
Reactions	70
Comments	9
Shares	8
Post Link Clicks	50
Other Post Clicks	340
	(+)

Visit Arroyo Grande
Tue 3/12/2024 6:26 pm PDT

Don't miss a moment. Spending time together is what we're all about in AG. Sign up for our e-pewsletter.



Total Engagements	381
Reactions	74
Comments	0
Shares	3
Post Link Clicks	222
Other Post Clicks	82
	(*)

Visit Arroyo Grande

Wedding season in Arroyo Grande is absolutely magical! No matter your



Total Engagements	344
Reactions	7
Comments	2
Shares	1
Post Link Clicks	11
Other Post Clicks	323
	₽



Comfort food like grilled cheese and tomato soup gets a swanky upgrade at @masonbarandkitchen in the...



Total Engagements	351
Likes	216
Comments	46
Shares	73
Saves	16
	ø



NEW IN TOWN! (a) (hubbalicious\_shoppe opened in the Village just before the holidays...



SHIP IN A MANAGEMENT COMMAND	
Total Engagements	190
Likes	180
Comments	7
Saves	3

ø



The @SLOCAL area is absolutely smothered with delicious burger ioints, and we're so happy to see...



Total Engagements	169
Likes	133
Comments	ŧ
Shares	2
Saves	10
	<u>(*</u>



Tucked away in the hillsides of Arroyo Grande is a peaceful hiking trail packed with beautiful Coastal...



Total Engagements	138
Likes	113
Comments	7
Saves	18
	ø

# visitarroyogrande Wed 3/20/2024 6:30 am PDT



Total Engagements	120
Likes	91
Comments	3
Shares	23
Saves	3
	<b>(</b>



What a beautiful shot of some local acorn woodpeckers storing up their nuts in an oak tree! Be sure to tag ...



Total Engagements	4
Likes	2
@Replies	1
Retweets	0
Post Link Clicks	-
Other Post Clicks	0
Other Engagements	1
	<b>(</b>

# ● WisitAGCA Wed 1/10/2024 8:14 pm UTC

You've got mail! ■ Sign up for our monthly e-newsletter to stay up to date on the latest and greatest in...



Total Engagements	
Likes	
@Replies	
Retweets	
Post Link Clicks	
Other Post Clicks	
Other Engagements	

# **У** @VisitAGCA Thu 3/7/2024 2:02 am UTC

It's Women's History Month. (5)
We're proud of the inspiring women
who make a difference in AG. Meet...



Total Engagements	
Likes	
@Replies	
Retweets	
Post Link Clicks	
Other Post Clicks	
Other Engagements	
	G

# @VisitAGCA Tue 1/23/2024 6:11 pm UTC

Frutiland is open daily from 10 a.m. to 6 p.m., except on Fridays when they rock the late-night scene until..





Total Engagements	2
Likes	0
@Replies	0
Retweets	0
Post Link Clicks	1
Other Post Clicks	1
Other Engagements	0
	<b>(</b>

# **▼ @VisitAGCA**Mon 1/8/2024 9:25 pm UTC

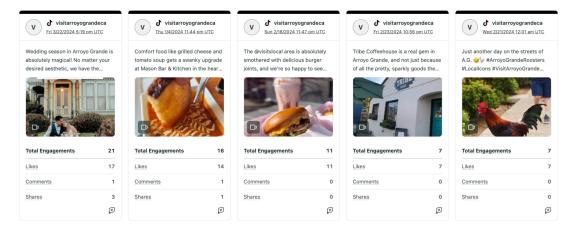
NEW IN TOWN! W. Hubbalicious Sweet Shoppe opened in the Village just before the holidays and has...



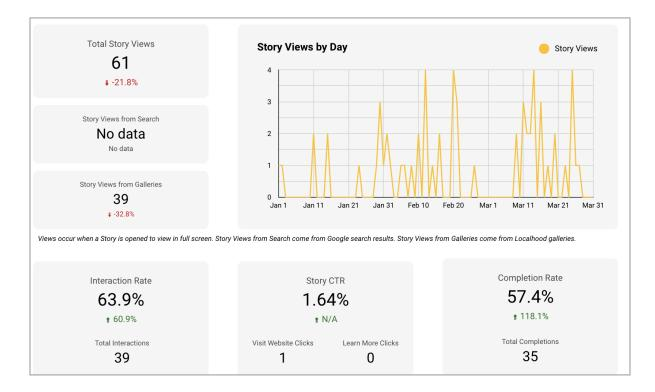


Total Engagements	2
Likes	1
@Replies	0
Retweets	0
Post Link Clicks	0
Other Post Clicks	1
Other Engagements	0
	<b>(</b>



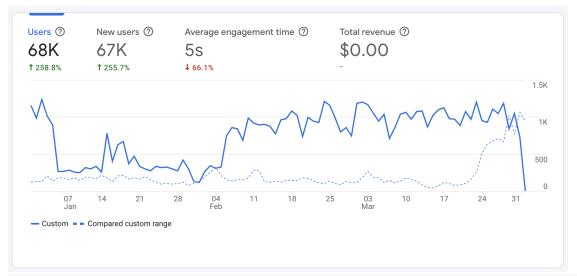


# Localhood:





# Website Analytics: Compared to the previous quarter



# WHERE DO YOUR NEW USERS COME FROM? New users by First user medium▼ срс referral organic (none) display video social 10K 20K 30K 40K 50K View user acquisition $\rightarrow$

PAGE TITLE AND SCREEN		VIEWS
Home - Visit Arroyo Grande	88K	<b>†</b> 638.2%
Visit Arroyo Grande	1	↓100.0%
Eat + Drink - Visit Arroyo Gra	2.1K	<b>†</b> 178.5%
Things to Do - Visit Arroyo G	1.4K	<b>†</b> 55.3%
Stay - Visit Arroyo Grande	1.6K	<b>†</b> 281.4%
Farmers Markets - Visit Arro	1.2K	<b>†</b> 190.8%
The Village - Visit Arroyo Gra	768	<b>†</b> 45.7%

WHICH PAGES AND SCREENS GET THE MOST VIEWS?

CITY		USER
Los Angeles	23K	<b>†</b> 452.8°
San Jose	4.1K	<b>†</b> 173.0°
Fresno	1.3K	<b>†</b> 397.0°
Bakersfield	1K	<b>†</b> 193.6°
San Luis Obispo	506	<b>↓</b> 2.7°
Chicago	873	<b>†</b> 2,082.5°
Sacramento -	594	<b>†</b> 178.9

